

22-23 Climate Survey for Campus-based Staff

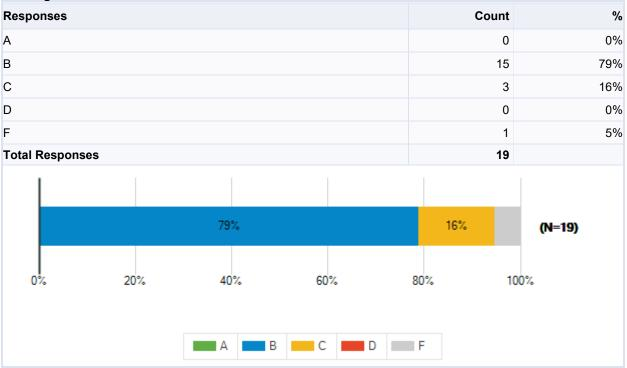
Survey Results

Velasquez Elementary

Lamar Consolidated ISD February 1 - 22, 2023

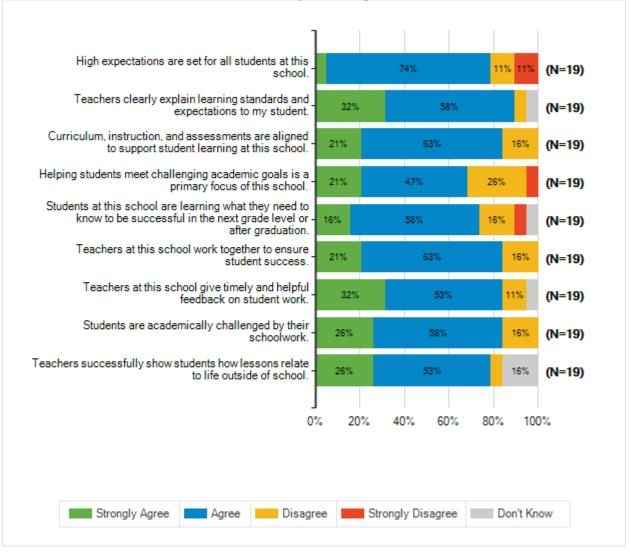


Students receive grades of A, B, C, D or F to report the quality of their work. What grade would you give the overall quality of the education at your school? On this scale, A represents outstanding, C is average and F is failing.

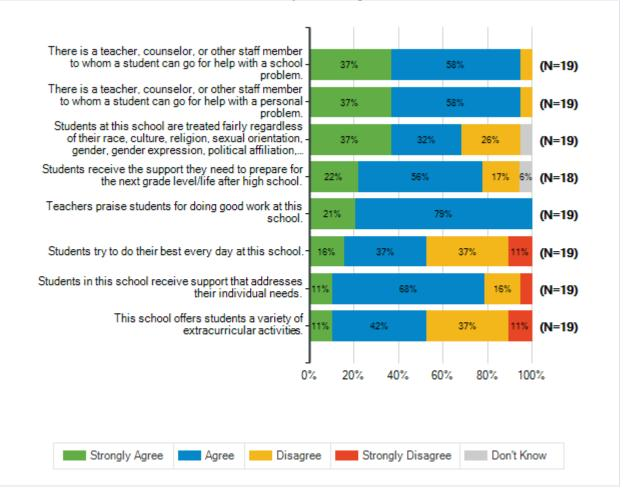


Но	ow strongly do you agree or o	lisagree with	each of the f	ollowing stat	tements?		
Be ple	elow are statements about the ase think about your experie	e quality of e nces this sch	ducation you lool year.	r students re	ceive at this	school. As yo	ou respond,
		Strongly Agree	Agree	Disagree	Strongly Disagree	Don't Know	Total Responses
	High expectations are set for	1	14	2	2	0	
(a)	High expectations are set for all students at this school.	5%	74%	11%	11%	0%	19
	Teachers clearly explain	6	11	1	0	1	
(b)	learning standards and expectations to my student.	32%	58%	5%	0%	5%	19

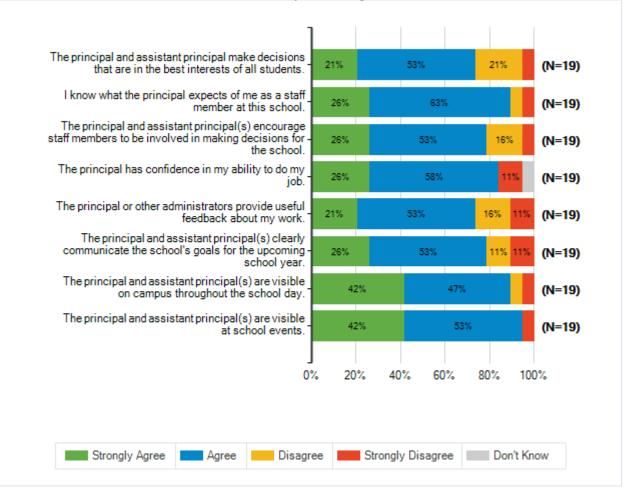
	Curriculum, instruction, and assessments are aligned to	4	12	3	0	0	
(c)	support student learning at this school.	21%	63%	16%	0%	0%	19
	Helping students meet	4	9	5	1	0	
(d)	challenging academic goals is a primary focus of this school.	21%	47%	26%	5%	0%	19
	Students at this school are learning what they need to	3	11	3	1	1	
(e)	know to be successful in the next grade level or after graduation.	16%	58%	16%	5%	5%	19
	Teachers at this school work	4	12	3	0	0	
(f)	together to ensure student success.	21%	63%	16%	0%	0%	19
	Teachers at this school give	6	10	2	0	1	
(g)	timely and helpful feedback on student work.	32%	53%	11%	0%	5%	19
	Students are academically	5	11	3	0	0	
(h)	challenged by their schoolwork.	26%	58%	16%	0%	0%	19
	Teachers successfully show	5	10	1	0	3	
(i)	students how lessons relate to life outside of school.	26%	53%	5%	0%	16%	19

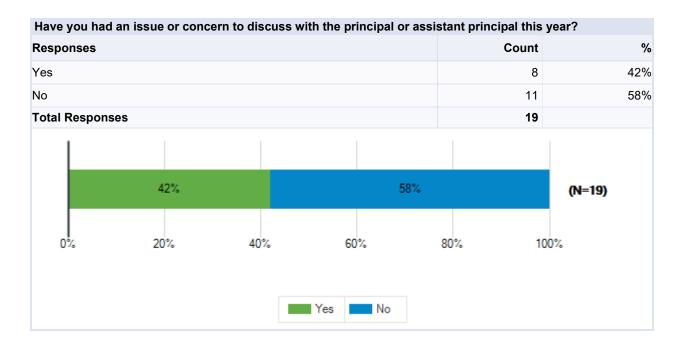


,	ur experiences this school ye						
		Strongly Agree	Agree	Disagree	Strongly Disagree	Don't Know	Total Responses
	There is a teacher, counselor, or other staff member to	7	11	1	0	0	
(a)	whom a student can go for help with a school problem.	37%	58%	5%	0%	0%	19
	There is a teacher, counselor, or other staff member to	7	11	1	0	0	
(b)	whom a student can go for help with a personal problem.	37%	58%	5%	0%	0%	19
	Students at this school are treated fairly regardless of their race, culture, religion,	7	6	5	0	1	
(c)	sexual orientation, gender, gender expression, political affiliation, physical appearance or ability.	37%	32%	26%	0%	5%	19
	Students receive the support they need to prepare for the next grade level/life after high	4	10	3	0	1	
(d)	next grade level/life after high school.	22%	56%	17%	0%	6%	18
	Teachers praise students for	4	15	0	0	0	
(e)	doing good work at this school.	21%	79%	0%	0%	0%	19
	Students try to do their best	3	7	7	2	0	
(f)	every day at this school.	16%	37%	37%	11%	0%	19
	Students in this school receive support that	2	13	3	1	0	
(g)	addresses their individual needs.	11%	68%	16%	5%	0%	19
	This school offers students a	2	8	7	2	0	
(h)	variety of extracurricular activities.	11%	42%	37%	11%	0%	19



	periences this school year.	Strongly			Strongly		Total
		Agree	Agree	Disagree	Disagree	Don't Know	Responses
	The principal and assistant principal make decisions that	4	10	4	1	0	
(a)	are in the best interests of all students.	21%	53%	21%	5%	0%	19
	I know what the principal	5	12	1	1	0	
(b)	expects of me as a staff member at this school.	26%	63%	5%	5%	0%	19
	The principal and assistant principal(s) encourage staff	5	10	3	1	0	
(c)	members to be involved in making decisions for the school.	26%	53%	16%	5%	0%	19
	The principal has confidence	5	11	0	2	1	
(d)	in my ability to do my job.	26%	58%	0%	11%	5%	19
	The principal or other	4	10	3	2	0	
e)	administrators provide useful feedback about my work.	21%	53%	16%	11%	0%	19
	The principal and assistant principal(s) clearly	5	10	2	2	0	
(f)	communicate the school's goals for the upcoming school year.	26%	53%	11%	11%	0%	19
	The principal and assistant principal(s) are visible on campus throughout the	8	9	1	1	0	
g)	campus throughout the school day.	42%	47%	5%	5%	0%	19
	The principal and assistant	8	10	0	1	0	
(h)	principal(s) are visible at school events.	42%	53%	0%	5%	0%	19





Wł	nen you have had an issue o	r concern to Strongly			ministrator Strongly	 Don't Kne	Total
		Agree	Agree	Disagree	Disagree		Responses
	he or she was available to	3	4	1	0	0	
(a)	talk to you.	38%	50%	13%	0%	0%	8
	he or she was courteous	3	2	2	1	0	
b)	and listened to your concerns.	38%	25%	25%	13%	0%	8
	he or she responded to	3	2	3	0	0	
(c)	your concerns in a professional manner.	38%	25%	38%	0%	0%	8
	he en alte neeeltred verve	3	1	3	1	0	
d)	he or she resolved your concerns.	38%	13%	38%	13%	0%	8
							(11-0)
	he or she wa	as available to	o talk to you	38%	50%	13%	(N=8)
	he or she was court	teous and liste	ened to your concerns.	38%	25%	25% 13%	(N=8)
	he or she respon	ded to your co professio	oncerns in a mal manner.	38%	25%	38%	(N=8)
	he or sh	e resolved you	ur concerns	38%	13% 3	8% 13%	(N=8)
			ار %0	20% 4	40% 60%	80% 10	0%

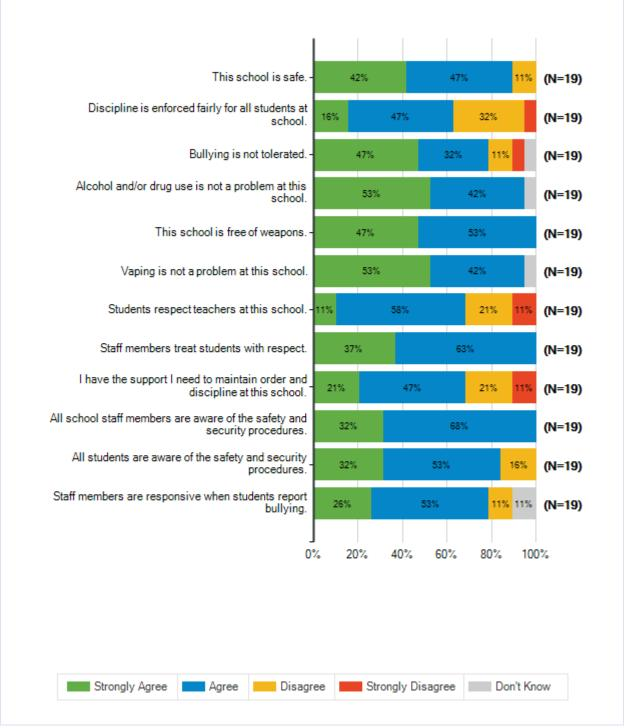
How strongly do you agree or disagree with each of the following statements?

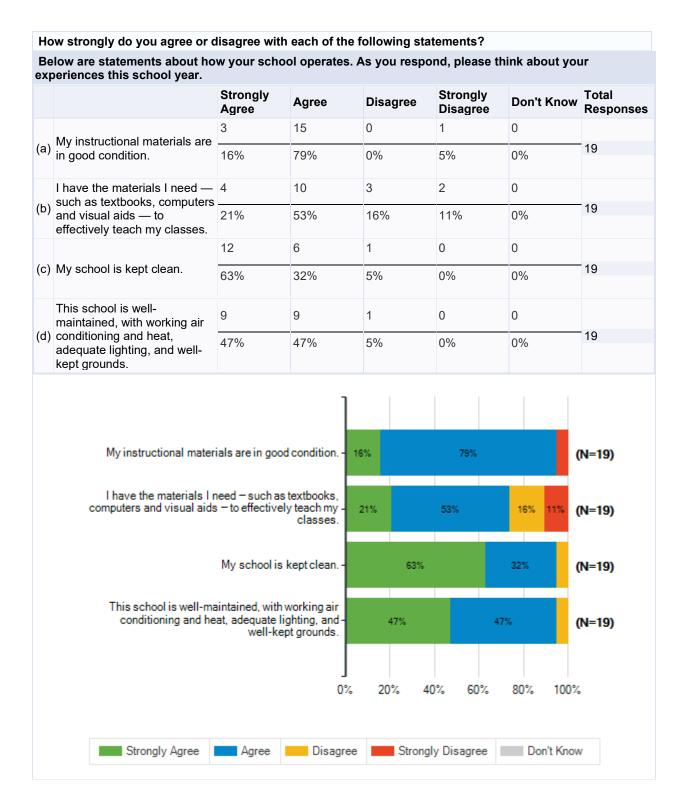
Below are statements related to family engagement. As you respond, please think about your experiences this school year. Strongly Strongly Total Agree Disagree Don't Know Disagree Agree Responses 10 0 2 6 1 I regularly communicate with (a) parents about their child's 19 32% 53% 5% 0% 11% academic achievements. 2 3 10 4 0 Parents support me when (b) addressing an academic 19 16% 21% 0% 11% 53% problem with their child. 3 10 3 1 2 Parents support me when (c) addressing a behavior 19 16% 16% 53% 5% 11% problem with their child. 6 10 1 0 2 Parent input about student (d) learning needs is respected 19 32% 0% 53% 5% 11% and valued at this school. 0 3 8 4 4 Parent input is used to (e) improve instruction at this 19 16% 42% 21% 0% 21% school. I regularly communicate with parents about their 32% 53% 11% (N=19) child's academic achievements. Parents support me when addressing an academic problem 16% 53% 21% 11% (N=19) with their child. Parents support me when addressing a behavior problem 16% 16% 53% 11% (N=19) with their child. Parent input about student learning needs is respected 32% 53% 11% (N=19) and valued at this school. Parent input is used to improve instruction at this 16% 42% 21% 21% (N=19) school. 0% 20% 40% 60% 80% 100% Strongly Agree Strongly Disagree Don't Know Agree Disagree

How strongly do you agree or disagree with each of the following statements?

Below are statements related to safety and behavior. As you respond, please think about your experiences this school year.

		Strongly Agree	Agree	Disagree	Strongly Disagree	Don't Know	Total Responses
		8	9	2	0	0	
(a)	This school is safe.	42%	47%	11%	0%	0%	19
	Discipline is enforced fairly for	3	9	6	1	0	
(b)	Discipline is enforced fairly for all students at school.	16%	47%	32%	5%	0%	19
		9	6	2	1	1	
(c)	Bullying is not tolerated.	47%	32%	11%	5%	5%	19
	Alcohol and/or drug use is not	10	8	0	0	1	
(d)	a problem at this school.	53%	42%	0%	0%	5%	19
	This school is free of	9	10	0	0	0	
(e)	weapons.	47%	53%	0%	0%	0%	19
	Vaning is not a problem at	10	8	0	0	1	
(f)	Vaping is not a problem at this school.	53%	42%	0%	0%	5%	19
	Students respect teachers at	2	11	4	2	0	
(g)	this school.	11%	58%	21%	11%	0%	19
	Staff members treat students	7	12	0	0	0	
(h)	with respect.	37%	63%	0%	0%	0%	19
	I have the support I need to	4	9	4	2	0	
(i)	maintain order and discipline at this school.	21%	47%	21%	11%	0%	19
	All school staff members are	6	13	0	0	0	
(j)	aware of the safety and security procedures.	32%	68%	0%	0%	0%	19
	All students are aware of the	6	10	3	0	0	
(k)	safety and security procedures.	32%	53%	16%	0%	0%	19
	Staff members are	5	10	2	0	2	
(I)	responsive when students report bullying.	26%	53%	11%	0%	11%	19





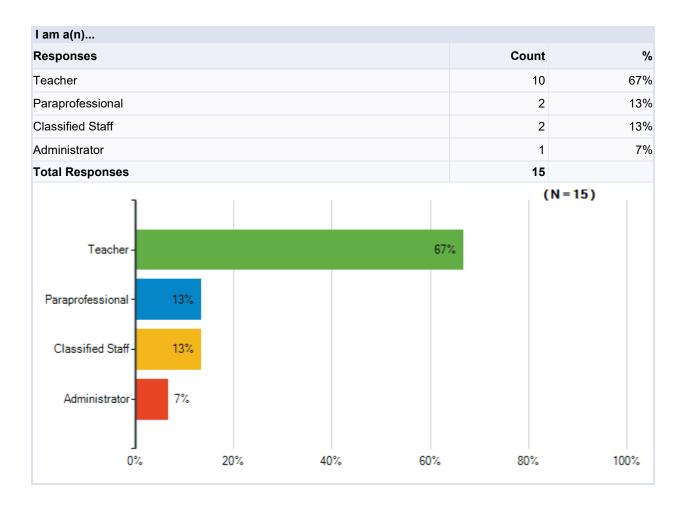
	eriences this school year.	Strongly Agree	Agree	Disagree	Strongly Disagree	Don't Know	Total Responses
	Collaboration is encouraged	5	12	1	1	0	Responses
a)	among teachers and staff at this school.	26%	63%	5%	5%	0%	19
	I feel respected and	5	12	0	2	0	
b)	supported by the principal and other administrators at this school.	26%	63%	0%	11%	0%	19
	I feel respected and	6	11	2	0	0	
(c)	supported by other teachers at this school.	32%	58%	11%	0%	0%	19
		6	9	2	2	0	
d)	I enjoy working at this school.	32%	47%	11%	11%	0%	19
	Collaboration is encouraged	among teach	ers and staff				
	Collaboration is encouraged	among teach at	ers and staff this school. ⁻	26%	63%		N=19)
	I feel respected and suppo	at prted by the p	this school.	26% 26%	63% 63%		N=19) N=19)
	I feel respected and suppo	at orted by the p inistrators at	this school. principal and this school.			11% (
	I feel respected and support other adm I feel respected and support	at orted by the p ninistrators at orted by other	this school. principal and this school.	26%	63%	11% (N=19)
	I feel respected and support other adm I feel respected and support	at orted by the p ninistrators at orted by other	this school. this school. this school. teachers at this school.	26% 32%	63% 58%	11% (N=19) N=19)

		Strongly Agree	Agree	Disagree	Strongly Disagree	Don't Know	Total Responses
	There is someone I can go to in my department/school to	5	11	1	2	0	
a)	help me with a school problem.	26%	58%	5%	11%	0%	19
	There is someone I can go to	5	9	2	2	1	
b)	in my school/district to help me with a personal problem.	26%	47%	11%	11%	5%	19
	My principal/direct supervisor	6	8	4	1	0	
c)	interacts with me on a regular basis.	32%	42%	21%	5%	0%	19
	My principal/direct oupervisor	6	10	2	1	0	
d)	My principal/direct supervisor is available when needed.	32%	53%	11%	5%	0%	19
		7	10	2	0	0	
€)	I ask for help when I need it.	37%	53%	11%	0%	0%	19
	There is someone I can go to to help n	in my depart ne with a scho	ment/school ool problem.	26%	58%	11% (N=19)
	There is someone I can go help me	to in my scho with a persor	ol/district to nal problem.	26%	47%	11% 11% (N=19)
	My principal/direct supervis		with me on a gular basis.	32%	42%	21% (N=19)
	My principal/direct sup	pervisoris ava	ailable when needed.	32%	53%	11% (N=19)
	las	sk for help wh	en Ineedit	37%	53%	<mark>11%</mark> (N=19)
] 0%	20% 4	40% 60%	80% 100%	

		Strongly Agree	Agree	Disagree	Strongly Disagree	Don't Know	Total Responses
	LCISD offers quality	2	12	4	1	0	
a)	professional development opportunities.	11%	63%	21%	5%	0%	19
	I have been provided with professional development opportunities and/or training	6	10	2	1	0	
b)	to meet the current requirements and expectations of my job.	32%	53%	11%	5%	0%	19
		8	9	1	1	0	
(c)	I feel prepared to meet the needs of my students.	42%	47%	5%	5%	0%	19
	I am provided resources to	4	11	2	2	0	
d)	meet the needs of my students.	21%	58%	11%	11%	0%	19
	LCISD offers quality		development pportunities. ⁻¹	1%	63%	21% (N=19)
	I have been provided with opportunities and/or to requirements an	raining to mee	t the current -	32%	53%	11% (N=19)
	I feel prepared to meet	the needs of r	my students	42%	47%		N=19)
	I am provided resource	s to meet the	needs of my students.	21%	58%	11% 11% (N=19)
			J				
			0%	20% 4	40% 60%	80% 100%	

		Strongly Agree	Agree	Disagree	Strongly Disagree	Don't Know	Total Responses
	All students have equitable	3	12	1	2	1	
(a)	access and opportunity to succeed.	16%	63%	5%	11%	5%	19
	The district distributes	3	9	2	1	4	
b)	resources equitably to all schools in the district.	16%	47%	11%	5%	21%	19
	The district equitably	6	9	2	0	2	
(c)	represents students and families of diverse backgrounds.	32%	47%	11%	0%	11%	19
	The district treats students	6	9	2	0	2	
(d)	equitably.	32%	47%	11%	0%	11%	19
		3	10	2	0	4	
e)	Curriculum materials are culturally diverse.	16%	53%	11%	0%	21%	19
	All students have equitable The district distribute	s resources ed	succeed.	16% 16% 4	63% 7% 119		N=19) N=19)
	The district equitab familie	ly represents s es of diverse b	students and ackgrounds.	32%	47%	<mark>11%</mark> 11% (N=19)
	The distric	t treats studen	ts equitably	32%	47%	<mark>11%</mark> 11% (N=19)
	Curriculum mate	rials are cultu	rally diverse	16%	53%	11% 21% (N=19)

		Strongly Agree	Agree	Disagree	Strongly Disagree	Don't Know	Total Responses
	School leaders and staff at	8	10	1	0	0	
a)	my student's school are welcoming to families of all cultures.	42%	53%	5%	0%	0%	19
	School leaders and staff at	8	10	1	0	0	
b)	my student's school are welcoming to families of all economic backgrounds.	42%	53%	5%	0%	0%	19
	School leaders and staff at	8	11	0	0	0	
c)	my student's school are welcoming to families of all races/ethnicities.	42%	58%	0%	0%	0%	19
	School leaders and staff at my student's school are	8	10	1	0	0	
d)	welcoming to families of all religions.	42%	53%	5%	0%	0%	19
	School leaders and staff at my student's school are	8	10	1	0	0	
e)	welcoming to families who speak languages other than English.	42%	53%	5%	0%	0%	19
	School leaders and staff welcoming	at my student's to families of	s school are _ all cultures.	42%	533	6 (N=19)
	School leaders and staff welcoming to families of a	at my student's Il economic ba	s school are ackgrounds.	42%	533	د (N=19)
	School leaders and staff welcoming to famil	at my student's ies of all races	s school are /ethnicities.	42%	58	3% (N=19)
	School leaders and staff welcoming	to families of a	s school are all religions.	42%	539	6 (N=19)
	School leaders and staff welcoming to families who sp	at my student's beak language	s school are is other than - English.	42%	539	•	N=19)
] 0%	20% 4	40% 60%	80% 100%	

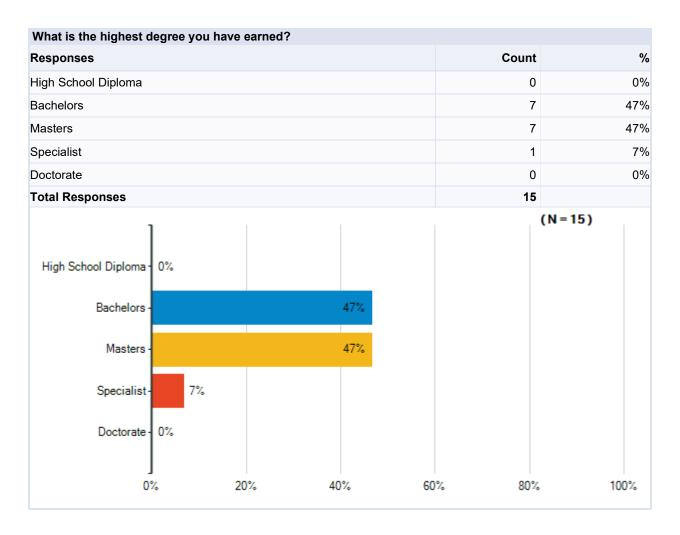


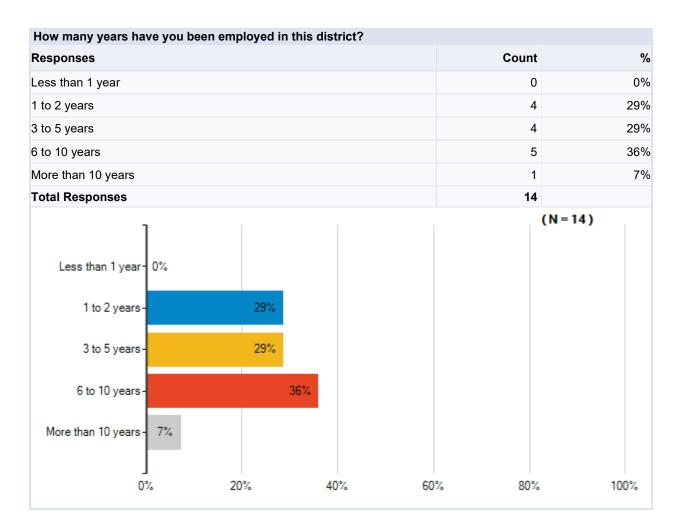
Responses				Count	%
Pre-Kindergarten				3	38%
Kindergarten				3	38%
Grade 1				4	50%
Grade 2				4	50%
Grade 3				7	88%
Grade 4				4	50%
Grade 5				4	50%
Grade 6				0	0%
Grade 7				0	0%
Grade 8				0	0%
Grade 9				0	0%
Grade 10				0	0%
Grade 11				0	0%
Grade 12				0	0%
Total Unique Responses				8	
Total Responses				29	
Pre-Kindergarten - Kindergarten - Grade 1 - Grade 2 -		38% 38% 50% 50%		(N = 8	
Grade 3-		F.0.8.	1	88%	
Grade 4 - Grade 5 -		50% 50%			
Grade 6 - 0%					
Grade 7 - 0%					
Grade 8 - 0%					
Grade 9 - 0%					
Grade 10 - 0%					
Grade 11 - 0%					
Grade 12 - 0%					
-	20%	40%	60%		

Note: Multiple answers per participant possible. Percentages added may exceed 100 since a participant may select more than one answer for this question.

Responses					Count	%
Language Arts					3	389
Mathematics Science Social Studies					3	38%
					3	38%
					3	38%
Foreign Languages					0	0%
Art, Music, Other Performing Arts					2	25%
Special Education					4	50%
English Language Learners					1	13%
Physical Education					1	13%
Career/Vocational					0	0%
Not Applicable Other (Please specify)					0	0%
					0	0%
Total Unique Responses					8	
Total Responses					20	
-					(N=8)	
Language Arts -			38%			
Mathematics -			38%			
Science -			38%			
Social Studies			38%			
Foreign Languages -	0%					
Art, Music, Other Performing Arts		25%				
Special Education -			50%			
English Language Learners	13%					
Physical Education -	13%					
Career/Vocational -						
Not Applicable -	0%					
Other (Please specify)						
 0'	/ //	20%	40%	60%	80%	100%
U	·•	20%	40 %	60 %	8U /8	100%

Note: Multiple answers per participant possible. Percentages added may exceed 100 since a participant may select more than one answer for this question.





Which of the following best describes	your race/ethnici	ty?			
Responses		Count	9		
Asian				1	79
Native Hawaiian or Pacific Islander		0	00		
Black or African American		4	29%		
Multi-Racial		0	0%		
Hispanic or Latino		1	7%		
White		7	50%		
American Indian and Alaska Native	1		7%		
Total Responses		14			
Asian - 7% Native Hawaiian or Pacific Islander - 0% Black or African American Multi-Racial - 0% Hispanic or Latino - 7% White - American Indian and Alaska Native - 7%	29%	50%			
۲ ۵%	20%	40%	60%	80%	100%